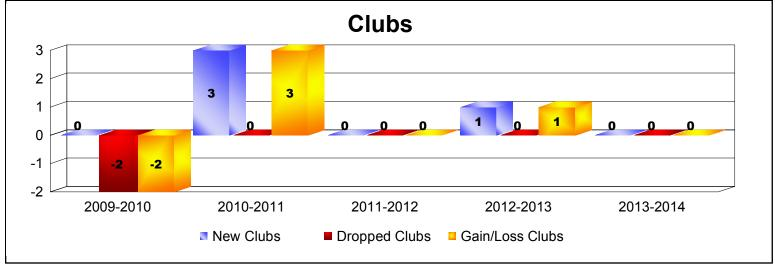
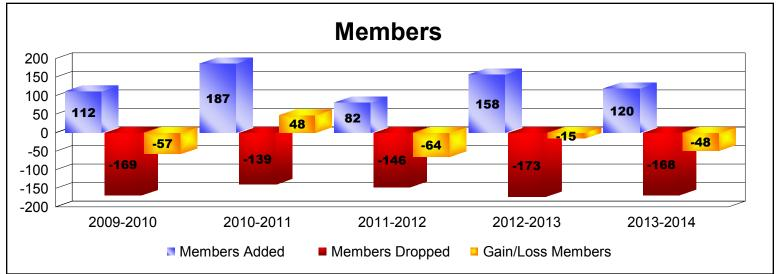
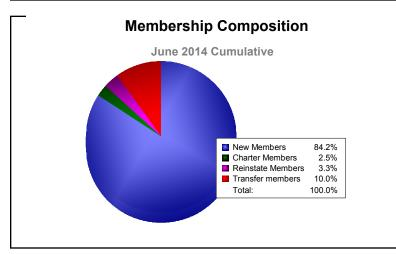
District 19 B

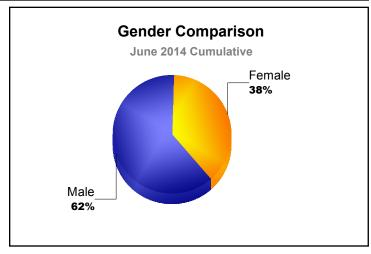
As of June 2014 Cumulative

Year	New Clubs	Dropped Clubs	Gain/ Loss Clubs	New Members	Charter Members	Reinstate Members	Transfer Members	Total Member Added	Total Members Dropped	Gain/ Loss Members
2009-2010	0	-2	-2	95	0	6	11	112	-169	-57
2010-2011	3	0	3	90	87	2	8	187	-139	48
2011-2012	0	0	0	61	9	9	3	82	-146	-64
2012-2013	1	0	1	113	24	9	12	158	-173	-15
2013-2014	0	0	0	101	3	4	12	120	-168	-48
Average	1	0	0	92	25	6	9	132	-159	-27









MBR0065 Page 1 of 1 9/2/2014 12:32:12PM